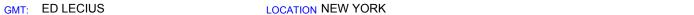


MONTHLY MEMBERSHIP PROGRESS REPORT

District 20 E2

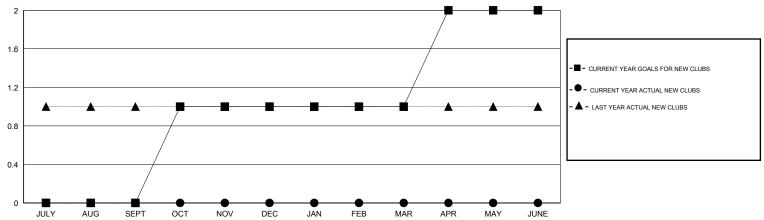
Results as of: 8/31/2015

GMT CA 1

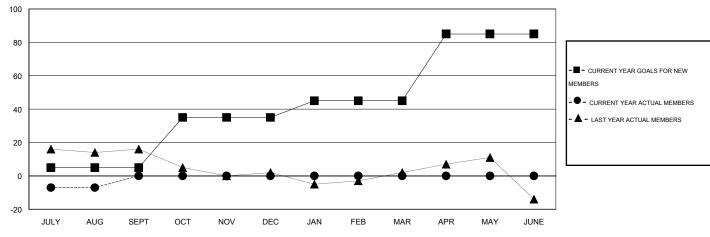


Clubs					Members RESULTS FOR 2015-2016				
RESULTS FOR 2015-2016									
QUARTER	NEW CLUB GOAL	NEW CLUBS	DROPPED CLUBS	NET GAIN/LOSS	QUARTER	NEW MEMBER GOAL	CHARTER AND NEW MEMBERS ADDED	DROPPED MEMBERS	NET GAIN/LOSS
JULY/AUG/SEPT	0	0	1	-1	JULY/AUG/SEPT	5	3	10	-7
OCT/NOV/DEC	1	0	0	0	OCT/NOV/DEC	30	0	0	0
JAN/FEB/MAR	0	0	0	0	JAN/FEB/MAR	10	0	0	0
APR/MAY/JUNE	1	0	0	0	APR/MAY/JUNE	40	0	0	0

GOALS AND ACTUAL NEW CLUBS CUMULATIVE



GOALS AND ACTUAL MEMBERS CUMULATIVE



DROPPED CLUBS: 1 DROPPED MEMBERS		2 CLUBS OF 38 ADDED 1 OR MORE NEW MEMBERS	GENDER DISTRIBUTION MALE 709 (68.17%) FEMALE 331 (31.83%)	
DECEASED CLUB CANCELLED	2	CLICK HERE FOR HEALTH ASSESSMENT DATA	FAMILY UNIT MEMBERS	236
OTHER 8 TOTAL 10			HEAD OF HOUSEHOLD NON-HEAD OF HOUSEHOLD	117 119